# Chapter 3: Logical Time

Ajay Kshemkalyani and Mukesh Singhal

Distributed Computing: Principles, Algorithms, and Systems

Cambridge University Press

## Introduction

- The concept of causality between events is fundamental to the design and analysis of parallel and distributed computing and operating systems.
- Usually causality is tracked using physical time.
- In distributed systems, it is not possible to have a global physical time.
- As asynchronous distributed computations make progress in spurts, the logical time is sufficient to capture the fundamental monotonicity property associated with causality in distributed systems.

イロト イポト イヨト イヨト

### Introduction

- This chapter discusses three ways to implement logical time scalar time, vector time, and matrix time.
- Causality among events in a distributed system is a powerful concept in reasoning, analyzing, and drawing inferences about a computation.
- The knowledge of the causal precedence relation among the events of processes helps solve a variety of problems in distributed systems, such as distributed algorithms design, tracking of dependent events, knowledge about the progress of a computation, and concurrency measures.

# A Framework for a System of Logical Clocks

#### Definition

- A system of logical clocks consists of a time domain T and a logical clock C. Elements of T form a partially ordered set over a relation <.
- Relation < is called the *happened before* or *causal precedence*. Intuitively, this relation is analogous to the *earlier than* relation provided by the physical time.
- The logical clock C is a function that maps an event e in a distributed system to an element in the time domain T, denoted as C(e) and called the timestamp of e, and is defined as follows:

$$C: H \mapsto T$$

such that the following property is satisfied:

for two events  $e_i$  and  $e_j$ ,  $e_i \rightarrow e_j \Longrightarrow C(e_i) < C(e_j)$ .

・ロト ・ 日 ト ・ ヨ ト ・ ヨ ト ・

## A Framework for a System of Logical Clocks

- This monotonicity property is called the *clock consistency condition*.
- When T and C satisfy the following condition,

for two events  $e_i$  and  $e_j$ ,  $e_i \rightarrow e_j \Leftrightarrow C(e_i) < C(e_j)$ 

the system of clocks is said to be strongly consistent.

#### Implementing Logical Clocks

- Implementation of logical clocks requires addressing two issues: data structures local to every process to represent logical time and a protocol to update the data structures to ensure the consistency condition.
- Each process *p<sub>i</sub>* maintains data structures that allow it the following two capabilities:
  - A local logical clock, denoted by lc<sub>i</sub>, that helps process p<sub>i</sub> measure its own progress.

ヘロト 人間ト 人間ト 人間ト

## Implementing Logical Clocks

A logical global clock, denoted by gc<sub>i</sub>, that is a representation of process p<sub>i</sub>'s local view of the logical global time. Typically, lc<sub>i</sub> is a part of gc<sub>i</sub>.

The protocol ensures that a process's logical clock, and thus its view of the global time, is managed consistently. The protocol consists of the following two rules:

- *R1*: This rule governs how the local logical clock is updated by a process when it executes an event.
- *R2*: This rule governs how a process updates its global logical clock to update its view of the global time and global progress.
- Systems of logical clocks differ in their representation of logical time and also in the protocol to update the logical clocks.

イロト イヨト イヨト イヨト

## Scalar Time

- Proposed by Lamport in 1978 as an attempt to totally order events in a distributed system.
- Time domain is the set of non-negative integers.
- The logical local clock of a process  $p_i$  and its local view of the global time are squashed into one integer variable  $C_i$ .
- Rules *R1* and *R2* to update the clocks are as follows:
- *R1*: Before executing an event (send, receive, or internal), process *p<sub>i</sub>* executes the following:

$$C_i := C_i + d \qquad (d > 0)$$

In general, every time R1 is executed, d can have a different value; however, typically d is kept at 1.

## Scalar Time

- R2: Each message piggybacks the clock value of its sender at sending time. When a process  $p_i$  receives a message with timestamp  $C_{msg}$ , it executes the following actions:
  - $C_i := max(C_i, C_{msg})$
  - Execute R1.
  - Deliver the message.
- Figure 3.1 shows evolution of scalar time.

・ロト ・個ト ・ヨト ・ヨト

#### Scalar Time Evolution of scalar time:

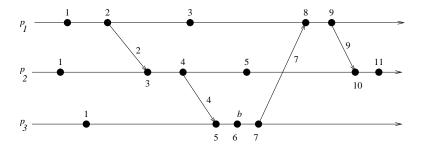


Figure 3.1: The space-time diagram of a distributed execution.

・ロト ・聞 ト ・ヨト ・ヨト

# **Basic Properties**

#### Consistency Property

• Scalar clocks satisfy the monotonicity and hence the consistency property: for two events  $e_i$  and  $e_i$ ,  $e_i \rightarrow e_i \implies C(e_i) < C(e_i)$ .

#### **Total Ordering**

- Scalar clocks can be used to totally order events in a distributed system.
- The main problem in totally ordering events is that two or more events at different processes may have identical timestamp.
- For example in Figure 3.1, the third event of process  $P_1$  and the second event of process  $P_2$  have identical scalar timestamp.

・ロト ・聞ト ・ヨト ・ヨト

# Total Ordering

A tie-breaking mechanism is needed to order such events. A tie is broken as follows:

- Process identifiers are linearly ordered and tie among events with identical scalar timestamp is broken on the basis of their process identifiers.
- The lower the process identifier in the ranking, the higher the priority.
- The timestamp of an event is denoted by a tuple (t, i) where t is its time of occurrence and i is the identity of the process where it occurred.
- The total order relation ≺ on two events x and y with timestamps (h,i) and (k,j), respectively, is defined as follows:

$$x \prec y \Leftrightarrow (h < k \text{ or } (h = k \text{ and } i < j))$$

イロン イヨン イヨン イヨン

### Properties...

#### Event counting

- If the increment value *d* is always 1, the scalar time has the following interesting property: if event *e* has a timestamp *h*, then *h*-1 represents the minimum logical duration, counted in units of events, required before producing the event *e*;
- We call it the height of the event *e*.
- In other words, *h*-1 events have been produced sequentially before the event *e* regardless of the processes that produced these events.
- For example, in Figure 3.1, five events precede event *b* on the longest causal path ending at *b*.

### Properties...

#### No Strong Consistency

- The system of scalar clocks is not strongly consistent; that is, for two events  $e_i$  and  $e_j$ ,  $C(e_i) < C(e_j) \not\Longrightarrow e_i \rightarrow e_j$ .
- For example, in Figure 3.1, the third event of process  $P_1$  has smaller scalar timestamp than the third event of process  $P_2$ . However, the former did not happen before the latter.
- The reason that scalar clocks are not strongly consistent is that the logical local clock and logical global clock of a process are squashed into one, resulting in the loss causal dependency information among events at different processes.
- For example, in Figure 3.1, when process  $P_2$  receives the first message from process  $P_1$ , it updates its clock to 3, forgetting that the timestamp of the latest event at  $P_1$  on which it depends is 2.

ヘロト 人間ト 人間ト 人間ト

- The system of vector clocks was developed independently by Fidge, Mattern and Schmuck.
- In the system of vector clocks, the time domain is represented by a set of *n*-dimensional non-negative integer vectors.
- Each process  $p_i$  maintains a vector  $vt_i[1..n]$ , where  $vt_i[i]$  is the local logical clock of  $p_i$  and describes the logical time progress at process  $p_i$ .
- $vt_i[j]$  represents process  $p_i$ 's latest knowledge of process  $p_j$  local time.
- If vt<sub>i</sub>[j]=x, then process p<sub>i</sub> knows that local time at process p<sub>j</sub> has progressed till x.
- The entire vector *vt<sub>i</sub>* constitutes *p<sub>i</sub>*'s view of the global logical time and is used to timestamp events.

Process  $p_i$  uses the following two rules R1 and R2 to update its clock:

• *R1*: Before executing an event, process *p<sub>i</sub>* updates its local logical time as follows:

$$vt_i[i] := vt_i[i] + d$$
  $(d > 0)$ 

- *R2*: Each message *m* is piggybacked with the vector clock *vt* of the sender process at sending time. On the receipt of such a message (*m*,*vt*), process *p<sub>i</sub>* executes the following sequence of actions:
  - Update its global logical time as follows:

$$1 \leq k \leq n$$
 :  $vt_i[k] := max(vt_i[k], vt[k])$ 

- Execute R1.
- Deliver the message m.

- The timestamp of an event is the value of the vector clock of its process when the event is executed.
- Figure 3.2 shows an example of vector clocks progress with the increment value *d*=1.
- Initially, a vector clock is [0, 0, 0, ..., 0].

#### An Example of Vector Clocks

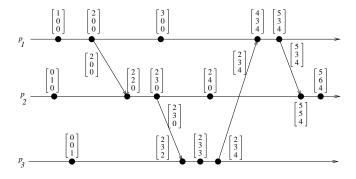


Figure 3.2: Evolution of vector time.

イロト イヨト イヨト イヨト

**Comparing Vector Timestamps** 

• The following relations are defined to compare two vector timestamps, *vh* and *vk*:

$$\begin{array}{ll} vh = vk & \Leftrightarrow & \forall x : vh[x] = vk[x] \\ vh \leq vk & \Leftrightarrow & \forall x : vh[x] \leq vk[x] \\ vh < vk & \Leftrightarrow & vh \leq vk \text{ and } \exists x : vh[x] < vk[x] \\ vh \parallel vk & \Leftrightarrow & \neg(vh < vk) \land \neg(vk < vh) \\ \end{array}$$

• If the process at which an event occurred is known, the test to compare two timestamps can be simplified as follows: If events x and y respectively occurred at processes  $p_i$  and  $p_j$  and are assigned timestamps vh and vk, respectively, then

$$\begin{array}{ll} x \to y & \Leftrightarrow & vh[i] \leq vk[i] \\ x \parallel y & \Leftrightarrow & vh[i] > vk[i] \land vh[j] < vk[j] \end{array}$$

ヘロト 人間 ト くほ ト くほ トー

#### Vector Time Properties of Vectot Time

#### Isomorphism

If events in a distributed system are timestamped using a system of vector clocks, we have the following property.
 If two events x and y have timestamps vh and vk, respectively, then

$$\begin{array}{rcl} x \to y & \Leftrightarrow & vh < vk \\ x \parallel y & \Leftrightarrow & vh \parallel vk. \end{array}$$

• Thus, there is an isomorphism between the set of partially ordered events produced by a distributed computation and their vector timestamps.

#### Strong Consistency

- The system of vector clocks is strongly consistent; thus, by examining the vector timestamp of two events, we can determine if the events are causally related.
- However, Charron-Bost showed that the dimension of vector clocks cannot be less than *n*, the total number of processes in the distributed computation, for this property to hold.

#### **Event Counting**

- If d=1 (in rule R1), then the i<sup>th</sup> component of vector clock at process p<sub>i</sub>, vt<sub>i</sub>[i], denotes the number of events that have occurred at p<sub>i</sub> until that instant.
- So, if an event e has timestamp vh, vh[j] denotes the number of events executed by process p<sub>j</sub> that causally precede e. Clearly, ∑ vh[j] - 1 represents the total number of events that causally precede e in the distributed computation.

・ロト ・ 日 ・ ・ 日 ・ ・ 日 ・ ・

## Efficient Implementations of Vector Clocks

- If the number of processes in a distributed computation is large, then vector clocks will require piggybacking of huge amount of information in messages.
- The message overhead grows linearly with the number of processors in the system and when there are thousands of processors in the system, the message size becomes huge even if there are only a few events occurring in few processors.
- We discuss an efficient way to maintain vector clocks.
- Charron-Bost showed that if vector clocks have to satisfy the strong consistency property, then in general vector timestamps must be at least of size *n*, the total number of processes.
- However, optimizations are possible and next, and we discuss a technique to implement vector clocks efficiently.

イロン イヨン イヨン イヨン

- Singhal-Kshemkalyani's differential technique is based on the observation that between successive message sends to the same process, only a few entries of the vector clock at the sender process are likely to change.
- When a process  $p_i$  sends a message to a process  $p_j$ , it piggybacks only those entries of its vector clock that differ since the last message sent to  $p_j$ .
- If entries  $i_1, i_2, \ldots, i_{n_1}$  of the vector clock at  $p_i$  have changed to  $v_1, v_2, \ldots, v_{n_1}$ , respectively, since the last message sent to  $p_j$ , then process  $p_i$  piggybacks a compressed timestamp of the form:

$$\{(i_1, v_1), (i_2, v_2), \ldots, (i_{n_1}, v_{n_1})\}$$

to the next message to  $p_j$ .

・ロト ・聞ト ・ヨト ・ヨト

When  $p_i$  receives this message, it updates its vector clock as follows:

$$vt_i[i_k] = max(vt_i[i_k], v_k)$$
 for  $k = 1, 2, ..., n_1$ .

- Thus this technique cuts down the message size, communication bandwidth and buffer (to store messages) requirements.
- In the worst of case, every element of the vector clock has been updated at  $p_i$  since the last message to process  $p_j$ , and the next message from  $p_i$  to  $p_j$  will need to carry the entire vector timestamp of size n.
- However, on the average the size of the timestamp on a message will be less than *n*.

- Implementation of this technique requires each process to remember the vector timestamp in the message last sent to every other process.
- Direct implementation of this will result in  $O(n^2)$  storage overhead at each process.
- Singhal and Kshemkalyani developed a clever technique that cuts down this storage overhead at each process to O(n). The technique works in the following manner:
- Process *p<sub>i</sub>* maintains the following two additional vectors:
  - LS<sub>i</sub>[1..n] ('Last Sent'): LS<sub>i</sub>[j] indicates the value of vt<sub>i</sub>[i] when process p<sub>i</sub> last sent a message to process p<sub>j</sub>.
  - LU<sub>i</sub>[1..n] ('Last Update'): LU<sub>i</sub>[j] indicates the value of vt<sub>i</sub>[i] when process p<sub>i</sub> last updated the entry vt<sub>i</sub>[j].
- Clearly, LU<sub>i</sub>[i] = vt<sub>i</sub>[i] at all times and LU<sub>i</sub>[j] needs to be updated only when the receipt of a message causes p<sub>i</sub> to update entry vt<sub>i</sub>[j]. Also, LS<sub>i</sub>[j] needs to be updated only when p<sub>i</sub> sends a message to p<sub>i</sub>.

- Since the last communication from p<sub>i</sub> to p<sub>j</sub>, only those elements of vector clock vt<sub>i</sub>[k] have changed for which LS<sub>i</sub>[j] < LU<sub>i</sub>[k] holds.
- Hence, only these elements need to be sent in a message from p<sub>i</sub> to p<sub>j</sub>.
   When p<sub>i</sub> sends a message to p<sub>j</sub>, it sends only a set of tuples

 $\{(x, vt_i[x])|LS_i[j] < LU_i[x]\}$ 

as the vector timestamp to  $p_j$ , instead of sending a vector of n entries in a message.

- Thus the entire vector of size *n* is not sent along with a message. Instead, only the elements in the vector clock that have changed since the last message send to that process are sent in the format {(*p*<sub>1</sub>, *latest\_value*), (*p*<sub>2</sub>, *latest\_value*), ...}, where *p<sub>i</sub>* indicates that the *p<sub>i</sub>*th component of the vector clock has changed.
- This technique requires that the communication channels follow FIFO discipline for message delivery.

- This method is illustrated in Figure 3.3. For instance, the second message from  $p_3$  to  $p_2$  (which contains a timestamp  $\{(3,2)\}$ ) informs  $p_2$  that the third component of the vector clock has been modified and the new value is 2.
- This is because the process  $p_3$  (indicated by the third component of the vector) has advanced its clock value from 1 to 2 since the last message sent to  $p_2$ .
- This technique substantially reduces the cost of maintaining vector clocks in large systems, especially if the process interactions exhibit temporal or spatial localities.

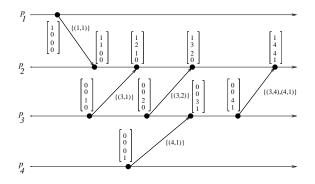


Figure 3.3: Vector clocks progress in Singhal-Kshemkalyani technique.

In a system of matrix clocks, the time is represented by a set of  $n \times n$  matrices of non-negative integers.

A process  $p_i$  maintains a matrix  $mt_i[1..n, 1..n]$  where,

- *mt<sub>i</sub>*[*i*, *i*] denotes the local logical clock of *p<sub>i</sub>* and tracks the progress of the computation at process *p<sub>i</sub>*.
- *mt<sub>i</sub>[i, j]* denotes the latest knowledge that process *p<sub>i</sub>* has about the local logical clock, *mt<sub>j</sub>[j, j]*, of process *p<sub>j</sub>*.
- mt<sub>i</sub>[j, k] represents the knowledge that process p<sub>i</sub> has about the latest knowledge that p<sub>j</sub> has about the local logical clock, mt<sub>k</sub>[k, k], of p<sub>k</sub>.
- The entire matrix  $mt_i$  denotes  $p_i$ 's local view of the global logical time.

Process  $p_i$  uses the following rules R1 and R2 to update its clock:

• *R1* : Before executing an event, process *p<sub>i</sub>* updates its local logical time as follows:

$$mt_i[i, i] := mt_i[i, i] + d$$
 (d > 0)

- *R2*: Each message *m* is piggybacked with matrix time *mt*. When  $p_i$  receives such a message (m,mt) from a process  $p_j$ ,  $p_i$  executes the following sequence of actions:
  - Update its global logical time as follows:

(a) 
$$1 \le k \le n : mt_i[i, k] := max(mt_i[i, k], mt[j, k])$$

(That is, update its row  $mt_i[i, *]$  with the  $p_j$ 's row in the received timestamp, mt.)

(b) 
$$1 \le k, l \le n : mt_i[k, l] := max(mt_i[k, l], mt[k, l])$$

- Execute R1.
- Deliver message m.

・ロト ・聞ト ・ヨト ・ヨト

- Figure 3.4 gives an example to illustrate how matrix clocks progress in a distributed computation. We assume *d*=1.
- Let us consider the following events: e which is the x<sub>i</sub>-th event at process p<sub>i</sub>, e<sup>1</sup><sub>k</sub> and e<sup>2</sup><sub>k</sub> which are the x<sup>1</sup><sub>k</sub>-th and x<sup>2</sup><sub>k</sub>-th event at process p<sub>k</sub>, and e<sup>1</sup><sub>j</sub> and e<sup>2</sup><sub>j</sub> which are the x<sup>1</sup><sub>i</sub>-th and x<sup>2</sup><sub>i</sub>-th events at p<sub>j</sub>.
- Let *mt<sub>e</sub>* denote the matrix timestamp associated with event *e*. Due to message *m<sub>4</sub>*, *e<sub>k</sub><sup>2</sup>* is the last event of *p<sub>k</sub>* that causally precedes *e*, therefore, we have *mt<sub>e</sub>*[*i*, *k*]=*mt<sub>e</sub>*[*k*, *k*]=*x<sub>k</sub><sup>2</sup>*.
- Likewise, mt<sub>e</sub>[i, j]=mt<sub>e</sub>[j, j]=x<sub>j</sub><sup>2</sup>. The last event of p<sub>k</sub> known by p<sub>j</sub>, to the knowledge of p<sub>i</sub> when it executed event e, is e<sup>1</sup><sub>k</sub>; therefore, mt<sub>e</sub>[j, k]=x<sup>1</sup><sub>k</sub>. Likewise, we have mt<sub>e</sub>[k, j]=x<sub>j</sub><sup>1</sup>.

ヘロト 人間ト 人間ト 人間ト

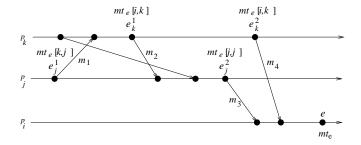


Figure 3.4: Evolution of matrix time.

・ロト ・ 日 ト ・ ヨ ト ・ ヨ ト

#### **Basic Properties**

- Vector  $mt_i[i, .]$  contains all the properties of vector clocks.
- In addition, matrix clocks have the following property: min<sub>k</sub>(mt<sub>i</sub>[k, l]) ≥ t ⇒ process p<sub>i</sub> knows that every other process p<sub>k</sub> knows that p<sub>l</sub>'s local time has progressed till t.
  - ▶ If this is true, it is clear that process  $p_i$  knows that all other processes know that  $p_i$  will never send information with a local time  $\leq t$ .
  - ▶ In many applications, this implies that processes will no longer require from *p*<sub>l</sub> certain information and can use this fact to discard obsolete information.
- If d is always 1 in the rule R1, then mt<sub>i</sub>[k, l] denotes the number of events occurred at p<sub>l</sub> and known by p<sub>k</sub> as far as p<sub>i</sub>'s knowledge is concerned.

# Virtual Time

- Virtual time system is a paradigm for organizing and synchronizing distributed systems.
- This section a provides description of virtual time and its implementation using the Time Warp mechanism.
- The implementation of virtual time using Time Warp mechanism works on the basis of an optimistic assumption.
- Time Warp relies on the general lookahead-rollback mechanism where each process executes without regard to other processes having synchronization conflicts.

# Virtual Time

- If a conflict is discovered, the offending processes are rolled back to the time just before the conflict and executed forward along the revised path.
- Detection of conflicts and rollbacks are transparent to users.
- The implementation of Virtual Time using Time Warp mechanism makes the following optimistic assumption: synchronization conflicts and thus rollbacks generally occurs rarely.
- next, we discuss in detail Virtual Time and how Time Warp mechanism is used to implement it.

# Virtual Time Definition

"Virtual time is a global, one dimensional, temporal coordinate system on a distributed computation to measure the computational progress and to define synchronization."

٩

- A virtual time system is a distributed system executing in coordination with an imaginary virtual clock that uses virtual time.
- Virtual times are real values that are totally ordered by the less than relation, "<" .
- Virtual time is implemented a collection of several loosely synchronized local virtual clocks.
- These local virtual clocks move forward to higher virtual times; however, occasionaly they move backwards.

・ロト ・聞ト ・ヨト ・ヨト

# Virtual Time Definition

- Processes run concurrently and communicate with each other by exchanging messages.
- Every message is characterized by four values:
  - a) Name of the sender
  - b) Virtual send time
  - c) Name of the receiver
  - d) Virtual receive time
- Virtual send time is the virtual time at the sender when the message is sent, whereas virtual receive time specifies the virtual time when the message must be received (and processed) by the receiver.

(日) (周) (日) (日)

- A problem arises when a message arrives at process late, that is, the virtual receive time of the message is less than the local virtual time at the receiver process when the message arrives.
- Virtual time systems are subject to two semantic rules similar to Lamport's clock conditions:
  - Rule 1: Virtual send time of each message < virtual receive time of that message.</p>
  - Rule 2: Virtual time of each event in a process < Virtual time of next event in that process.
- The above two rules imply that a process sends all messages in increasing order of virtual send time and a process receives (and processes) all messages in the increasing order of virtual receive time.

<ロ> (日) (日) (日) (日) (日)

- Causality of events is an important concept in distributed systems and is also a major constraint in the implementation of virtual time.
- It is important an event that causes another should be completely executed before the caused event can be processed.
- The constraint in the implementation of virtual time can be stated as follows: "If an event A causes event B, then the execution of A and B must be scheduled in real time so that A is completed before B starts".

・ロン ・四 ・ ・ ヨン ・ ヨン

- If event A has an earlier virtual time than event B, we need execute A before B provided there is no causal chain from A to B.
- Better performance can be achieved by scheduling A concurrently with B or scheduling A after B.
- If A and B have exactly the same virtual time coordinate, then there is no restriction on the order of their scheduling.
- If A and B are distinct events, they will have different virtual space coordinates (since they occur at different processes) and neither will be a cause for the other.
- To sum it up, events with virtual time < 't' complete before the starting of events at time 't' and events with virtual time > 't' will start only after events at time 't' are complete.

・ロト ・聞ト ・ヨト ・ヨト

#### Characteristics of Virtual Time

- Virtual time systems are not all isomorphic; it may be either discrete or continuous.
- Virtual time may be only partially ordered.
- Solution Virtual time may be related to real time or may be independent of it.
- Virtual time systems may be visible to programmers and manipulated explicitly as values, or hidden and manipulated implicitly according to some system-defined discipline
- Virtual times associated with events may be explicitly calculated by user programs or they may be assigned by fixed rules.

<ロ> (日) (日) (日) (日) (日)

#### Comparison with Lamport's Logical Clocks

- In Lamport's logical clock, an artificial clock is created one for each process with unique labels from a totally ordered set in a manner consistent with partial order.
- In virtual time, the reverse of the above is done by assuming that every event is labeled with a clock value from a totally ordered virtual time scale satisfying Lamport's clock conditions.
- Thus the Time Warp mechanism is an inverse of Lamport's scheme.
- In Lamport's scheme, all clocks are conservatively maintained so that they never violate causality.
- A process advances its clock as soon as it learns of new causal dependency. In the virtual time, clocks are optimistically advanced and corrective actions are taken whenever a violation is detected.
- Lamport's initial idea brought about the concept of virtual time but the model failed to preserve causal independence.

ヘロト 人間ト 人間ト 人間ト

#### Time Warp Mechanism

- In the implementation of virtual time using Time Warp mechanism, virtual receive time of message is considered as its timestamp.
- The necessary and sufficient conditions for the correct implementation of virtual time are that each process must handle incoming messages in *timestamp* order.
- This is highly undesirable and restrictive because process speeds and message delays are likely to highly variable.
- It natural for some processes to get ahead in virtual time of other processes.

<ロ> (日) (日) (日) (日) (日)

#### Time Warp Mechanism

- It is impossible for a process on the basis of local information alone to block and wait for the message with the next timestamp.
- It is always possible that a message with earlier timestamp arrives later.
- So, when a process executes a message, it is very difficult for it determine whether a message with an earlier timestamp will arrive later.
- This is the central problem in virtual time that is solved by the Time Warp mechanism.
- The Time warp mechanism assumes that message communication is reliable, nad messages may not be delivered in FIFO order.

ヘロト 人間 ト くほ ト くほ トー

#### Time Warp Mechanism

- Time Warp mechanism consists of two major parts: local control mechanism and global control mechanism.
- The local control mechanism insures that events are executed and messages are processed in the correct order.
- The global control mechanism takes care of global issues such as global progress, termination detection, I/O error handling, flow control, etc.

(日) (周) (日) (日)

- There is no global virtual clock variable in this implementation; each process has a *local virtual clock* variable.
- The local virtual clock of a process doesn't change during an event at that process but it changes only between events.
- On the processing of next message from the input queue, the process increases its local clock to the timestamp of the message.
- At any instant, the value of virtual time may differ for each process but the value is transparent to other processes in the system.

<ロ> (日) (日) (日) (日) (日)

- When a message is sent, the virtual send time is copied from the sender's virtual clock while the name of the receiver and virtual receive time are assigned based on application specific context.
- All arriving messages at a process are stored in an input queue in the increasing order of timestamps (receive times).
- Processes will receive late messages due to factors such as different computation rates of processes and network delays.
- The semantics of virtual time demands that incoming messages be received by each process strictly in the timestamp order.

ヘロト 人間 ト くほ ト くほ トー

#### • This is accomplished as follows:

"On the reception of a late message, the receiver rolls back to an earlier virtual time, cancelling all intermediate side effects and then executes forward again by executing the late message in the proper sequence."

- If all the messages in the input queue of a process are processed, the state of the process is said to *terminate* and its clock is set to + inf.
- However, the process is not destroyed as a late message may arrive resulting it to rollback and execute again.
- Thus, each process is doing a constant "lookahead", processing future messages from its input queue.

<ロ> (日) (日) (日) (日) (日)

- Over a length computation, each process may roll back several times while generally progressing forward with rollback completely transparent to other processes in the system.
- Rollback in a distributed system is complicated: A process that wants to rollback might have sent many messages to other processes, which in turn might have sent many messages to other processes, and so on, leading to deep side effects.
- For rollback, messages must be effectively "*unsent*" and their side effects should be undone. This is achieved efficiently by using antimessages.

イロト イポト イヨト イヨト

#### Antimessages and the Rollback Mechanism

Runtime representation of a process is composed of the following:

- Process name: Virtual spaces coordinate which is unique in the system.
- Local virtual clock: Virtual time coordinate
- **State**: Data space of the process including execution stack, program counter and its own variables
- **State queue**: Contains saved copies of process's recent states as roll back with Time warp mechanism requires the state of the process being saved.
- **Input queue**: Contains all recently arrived messages in order of virtual receive time. Processed messages from the input queue are not deleted as they are saved in the output queue with a negative sign (antimessage) to facilitate future roll backs.
- **Output queue**: Contains negative copies of messages the process has recently sent in virtual send time order. They are needed in case of a rollback.

For every message, there exists an antimessage that is the same in content but opposite in sign.

ヘロト 人間ト 人間ト 人間ト

- Whenever a process sends a message, a copy of the message is transmitted to receiver's input queue and a negative copy (antimessage) is retained in the sender's output queue for use in sender rollback.
- Whenever a message and its antimessage appear in the same queue no matter in which order they arrived, they immediately annihilate each other resulting in shortening of the queue by one message.
- When a message arrives at the input queue of a process with timestamp greater than virtual clock time of its destination process, it is simply enqueued.
- When the destination process' virtual time is greater than the virtual time of message received, the process must do a rollback.

・ロト ・聞ト ・ヨト ・ヨト

Rollback Mechanism

- Search the "State queue" for the last saved state with timestamp that is less than the timestamp of the message received and restore it.
- Make the timestamp of the received message as the value of the local virtual clock and discard from the state queue all states saved after this time. Then the resume execution forward from this point.
- Now all the messages that are sent between the current state and earlier state must be "unsent". This is taken care of by executing a simple rule:

"To unsend a message, simply transmit its antimessage."

• This results in antimessages following the positive ones to the destination. A negative message causes a rollback at its destination if it's virtual receive time is less than the receiver's virtual time.

・ロト ・聞ト ・ヨト ・ヨト

Depending on the timing, there are several possibilities at the receiver's end:

- First, the original (positive) message has arrived but not yet been processed at the receiver.
- In this case, the negative message causes no rollback, however, it annihilates with the positive message leaving the receiver with no record of that message.
- Second, the original positive message has already been partially or completely processed by the receiver.
- In this case, the negative message causes the receiver to roll back to a virtual time when the positive message was received.
- It will also annihilate the positive message leaving the receiver with no record that the message existed. When the receiver executes again, the execution will assume that these message never existed.
- A rolled back process may send antimessages to other processes.

・ロト ・ 日 ・ ・ 日 ・ ・ 日 ・ ・

- A negative message can also arrive at the destination before the positive one. In this case, it is enqueued and will be annihilated when positive message arrives.
- If it is negative message's turn to be executed at a processs' input queqe, the receiver may take any action like a no-op.
- Any action taken will eventually be rolled back when the corresponding positive message arrives.
- An optimization would be to skip the antimessage from the input queue and treat it as a no-op, and when the corresponding positive message arrives, it will annihilate the negative message, and inhibit any rollback.

イロン イヨン イヨン イヨン

The antimessage protocol has several advantages:

- It is extremely robust and works under all possible circumstances.
- It is free from deadlocks as there is no blocking.
- It is also free from domino effects.
- In the worst case, all processes in system roll back to same virtual time as original one did and then proceed forward again.

(日) (周) (日) (日)

#### Motivation

- In centralized systems, there is only single clock. A process gets the time by simply issuing a system call to the kernel.
- In distributed systems, there is no global clock or common memory. Each processor has its own internal clock and its own notion of time.
- These clocks can easily drift seconds per day, accumulating significant errors over time.
- Also, because different clocks tick at different rates, they may not remain always synchronized although they might be synchronized when they start.
- This clearly poses serious problems to applications that depend on a synchronized notion of time.

・ロト ・聞ト ・ヨト ・ヨト

#### Motivation

#### ۲

- For most applications and algorithms that run in a distributed system, we need to know time in one or more of the following contexts:
  - The time of the day at which an event happened on a specific machine in the network.
  - The time interval between two events that happened on different machines in the network.
  - The relative ordering of events that happened on different machines in the network.
- Unless the clocks in each machine have a common notion of time, time-based queries cannot be answered.
- Clock synchronization has a significant effect on many problems like secure systems, fault diagnosis and recovery, scheduled operations, database systems, and real-world clock values.

ヘロト 人間ト 人間ト 人間ト

- Clock synchronization is the process of ensuring that physically distributed processors have a common notion of time.
- Due to different clocks rates, the clocks at various sites may diverge with time and periodically a clock synchronization must be performed to correct this clock skew in distributed systems.
- Clocks are synchronized to an accurate real-time standard like UTC (Universal Coordinated Time).
- Clocks that must not only be synchronized with each other but also have to adhere to physical time are termed *physical clocks*.

<ロ> (日) (日) (日) (日) (日)

#### Definitions and Terminology

- Let  $C_a$  and  $C_b$  be any two clocks.
  - **Time:** The time of a clock in a machine *p* is given by the function  $C_p(t)$ , where  $C_p(t) = t$  for a perfect clock.
  - Frequency: Frequency is the rate at which a clock progresses. The frequency at time t of clock  $C_a$  is  $C'_a(t)$ .
  - Offset: Clock offset is the difference between the time reported by a clock and the *real time*. The offset of the clock  $C_a$  is given by  $C_a(t) t$ . The offset of clock  $C_a$  relative to  $C_b$  at time  $t \ge 0$  is given by  $C_a(t) C_b(t)$ .
  - Skew: The skew of a clock is the difference in the frequencies of the clock and the perfect clock. The skew of a clock  $C_a$  relative to clock  $C_b$  at time tis  $(C'_a(t) - C'_b(t))$ . If the skew is bounded by  $\rho$ , then as per Equation (1), clock values are allowed to diverge at a rate in the range of  $1 - \rho$  to  $1 + \rho$ .
  - Drift (rate): The drift of clock  $C_a$  is the second derivative of the clock value with respect to time, namely,  $C''_a(t)$ . The drift of clock  $C_a$  relative to clock  $C_b$  at time t is  $C''_a(t) C''_b(t)$ .

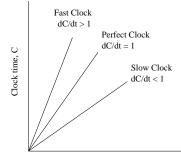
#### **Clock Inaccuracies**

- Physical clocks are synchronized to an accurate real-time standard like UTC (Universal Coordinated Time).
- However, due to the clock inaccuracy discussed above, a timer (clock) is said to be working within its specification if (where constant  $\rho$  is the maximum skew rate specified by the manufacturer.)

$$1 - \rho \le \frac{dC}{dt} \le 1 + \rho \tag{1}$$

イロン イヨン イヨン イヨン

• Figure 3.5 illustrates the behavior of fast, slow, and perfect clocks with respect to UTC.



UTC, t

Figure 3.5: The behavior of fast, slow, and perfect clocks with respect to UTC.

イロト イヨト イヨト イヨト

#### Offset delay estimation method

- The *Network Time Protocol (NTP)* which is widely used for clock synchronization on the Internet uses the The *Offset Delay Estimation* method.
- The design of NTP involves a hierarchical tree of time servers.
  - The primary server at the root synchronizes with the UTC.
  - The next level contains secondary servers, which act as a backup to the primary server.
  - > At the lowest level is the synchronization subnet which has the clients.

(a)

#### Clock offset and delay estimation:

In practice, a source node cannot accurately estimate the local time on the target node due to varying message or network delays between the nodes.

- This protocol employs a common practice of performing several trials and chooses the trial with the minimum delay.
- Figure 3.6 shows how NTP timestamps are numbered and exchanged between peers A and B.
- Let  $T_1, T_2, T_3, T_4$  be the values of the four most recent timestamps as shown.
- Assume clocks A and B are stable and running at the same speed.

ヘロト 人間ト 人間ト 人間ト

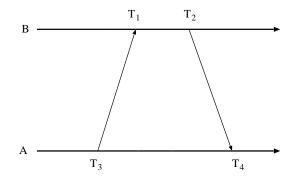


Figure 3.6: Offset and delay estimation.

イロト イポト イヨト イヨト

- Let  $a = T_1 T_3$  and  $b = T_2 T_4$ .
- If the network delay difference from A to B and from B to A, called differential delay, is small, the clock offset θ and roundtrip delay δ of B relative to A at time T<sub>4</sub> are approximately given by the following.

$$\theta = \frac{a+b}{2}, \quad \delta = a-b$$
 (2)

- Each NTP message includes the latest three timestamps  $T_1$ ,  $T_2$  and  $T_3$ , while  $T_4$  is determined upon arrival.
- Thus, both peers A and B can independently calculate delay and offset using a single bidirectional message stream as shown in Figure 3.7.

・ロト ・ 日 ・ ・ 日 ・ ・ 日 ・ ・

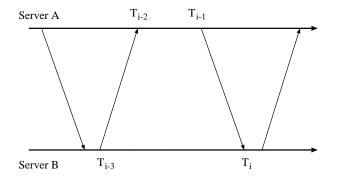


Figure 3.7: Timing diagram for the two servers.

イロト イポト イヨト イヨト 二日

# The Network Time Protocol synchronization protocol.

- A pair of servers in symmetric mode exchange pairs of timing messages.
- A store of data is then built up about the relationship between the two servers (pairs of offset and delay).
   Specifically, assume that each peer maintains pairs (O<sub>i</sub>,D<sub>i</sub>), where O<sub>i</sub> measure of offset (θ)
  - $D_i$  transmission delay of two messages ( $\delta$ ).
- The offset corresponding to the minimum delay is chosen. Specifically, the delay and offset are calculated as follows. Assume that message *m* takes time *t* to transfer and *m'* takes *t'* to transfer.

(Continued on the next slide ....)

・ロト ・聞ト ・ヨト ・ヨト

# The Network Time Protocol synchronization protocol.

• The offset between A's clock and B's clock is O. If A's local clock time is A(t) and B's local clock time is B(t), we have

$$A(t) = B(t) + O \tag{3}$$

Then,

$$T_{i-2} = T_{i-3} + t + O \tag{4}$$

$$T_i = T_{i-1} - O + t'$$
 (5)

Assuming t = t', the offset  $O_i$  can be estimated as:

$$O_i = (T_{i-2} - T_{i-3} + T_{i-1} - T_i)/2$$
(6)

The round-trip delay is estimated as:

$$D_i = (T_i - T_{i-3}) - (T_{i-1} - T_{i-2})$$
(7)

• The eight most recent pairs of  $(O_i, D_i)$  are retained.

• The value of  $O_i$  that corresponds to minimum  $D_i$  is chosen to estimate O.